Course Registration Manual

For IC Students



2021학년도 동서대학교 2학기 수강신청 안내

Course Registration

사회적거리두기 3단계 + 방역수칙강화 8.2(왕) ~ 8. 8(일)







아직은











수강신청 공지사항 ^{바로가기}



수강신청 ^{바로가기}



동서대 홈페이지 ^{바로가기}



입시 홈페이지 ^{바로가기}



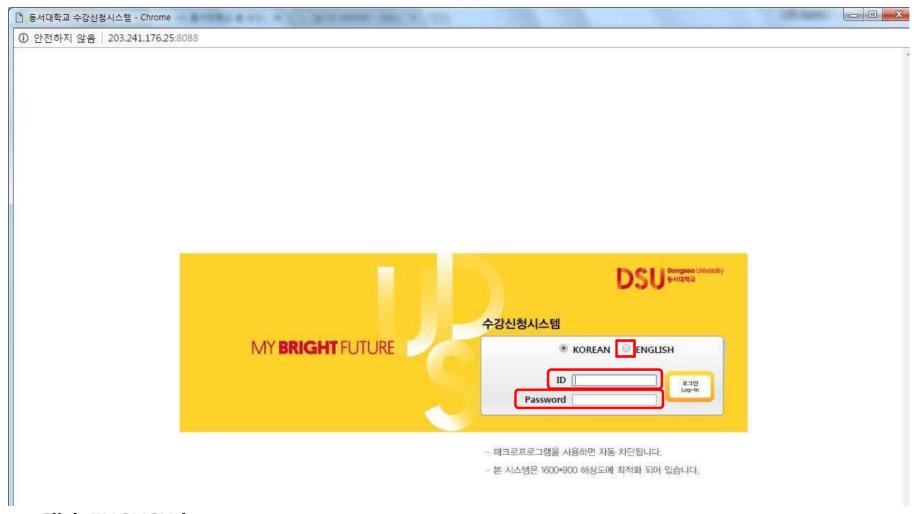
수강신청 기간 8/18(수) 09시~8/20(금) 24시까지 중 순간적인 접속증가 상태에서 서버의 원활한 운영을 위해 수강신청 페이지를 메인페이지로 임시 운영합니다.

임시 운영기간 : 8/18(수) 09시 ~ 8/20(금) 24:00까지

※ 고학년(3-5학년):8/18(수)/저학년(1,2학년):8/19(목)/재학생전체:8/20(금)

수강정정: 9/1(수) 09시 ~ 9/7(화) 24시까지

3. Login Page



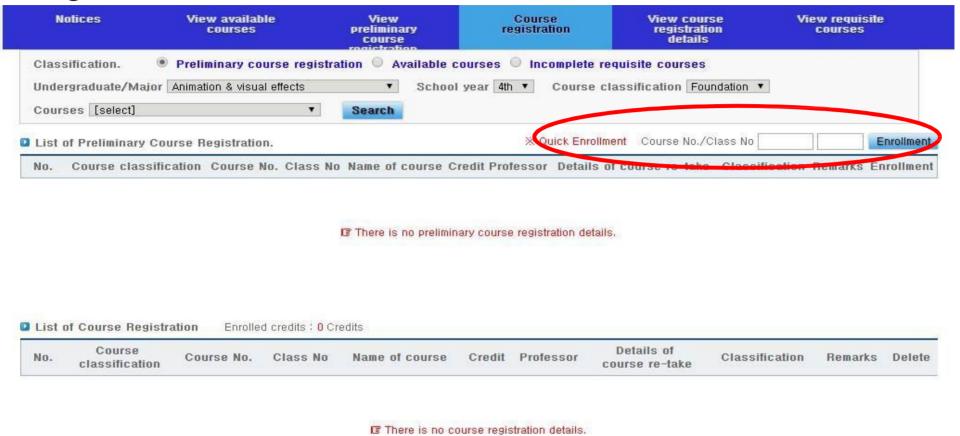
- → Click ENGLISH button
- → Please enter your ID and Password.
- → Click "Login" Button. 🔒 🖃 নুথা

4. Course Registration page: Click Course registration



Notices		View available courses		View preliminary course registration		ation re	w coursi gistration details		uisite es	
Important Information I		Important Information II		What is Preliminary Course F egistration?			FAQ regarding Prelimina ourse Registration		Motes	
A. English B. Outline Since 200 Anguage tr Students After sele	and Chinese DB, DongseoU ack and the C should selected one of the control one of the c	language tracks for f niversity has offered hinese language trac t either the English tr the tracks, students o	oundation two fore ok for co	mpleting their founda he Chinese track and	2008. for found tion stud I then res	ation studies.Studen lies coursework gister according to th	neir prefe	choose between the E erence. requirements in the tra		
Year of Entrance	Student Year / Semester	Humanities, Social sciences, Engineering			Art, mus	hysical education	sical education			
		English Track		Chinese Track		English Trac	English Track		Chinese Track	
		Course Name	Credits	Course Name	Credits	Course Name	Credits	Course Name	Credits	
Before 2015	1-1	English Conversation1	2	English Conversation1	2	Basic English1	2	Basic English1	2	
	1-2	English Conversation2	2	English Conversation2	2	Basic English2	2	Basic English2	2	
	2-1	English Conversation3	2	Chinese Conversation1	2	English Conversation1	2	Chinese Conversation1	2	
	2-2	English Conversation4	2	Chinese Conversation2	2	English Conversation2	2	Chinese Conversation2	2	
	3-1	TOEIC1	2	Chinese Conversation3	2	English Conversation3	2	Chinese Conversation3	2	
	3-2	TOEIC2	2	Chinese Conversation4	2	English Conversation4	2	Chinese Conversation4	2	
	Total		12		12		12		12	
	1-1	English Conversation1	2	English Conversation1	2	Basic English1	2	Basic English1	2	
2015 or 2016	1-2	English Conversation2	2	English Conversation2	2					
	2-1	English Conversation3	2	Chinese Conversation1	2	English Conversation1	2	Chinese Conversation1	2	
	2-2	English Conversation4	2	Chinese Conversation2	2	English Conversation2	2	Chinese Conversation2	2	
	3-1	TOEIC1	2	Chinese Conversation3	2	English Conversation3	2	Chinese Conversation3	2	
	3-2					English Conversation4	2	Chinese Conversation4	2	
	Total		10		10		10		10	
From 2017	1-1	English1	2	English1	2	English1	2	English1	2	
	1-2	English2	2	English2	2	English2	2	English2	2	
	2-1	English3	2	Chinese1	2	English3	2	Chinese1	2	
	2-2	English4	2	Chinese2	2	English4	2	Chinese2	2	
	Total		8		8		8		8	

5. Register for courses



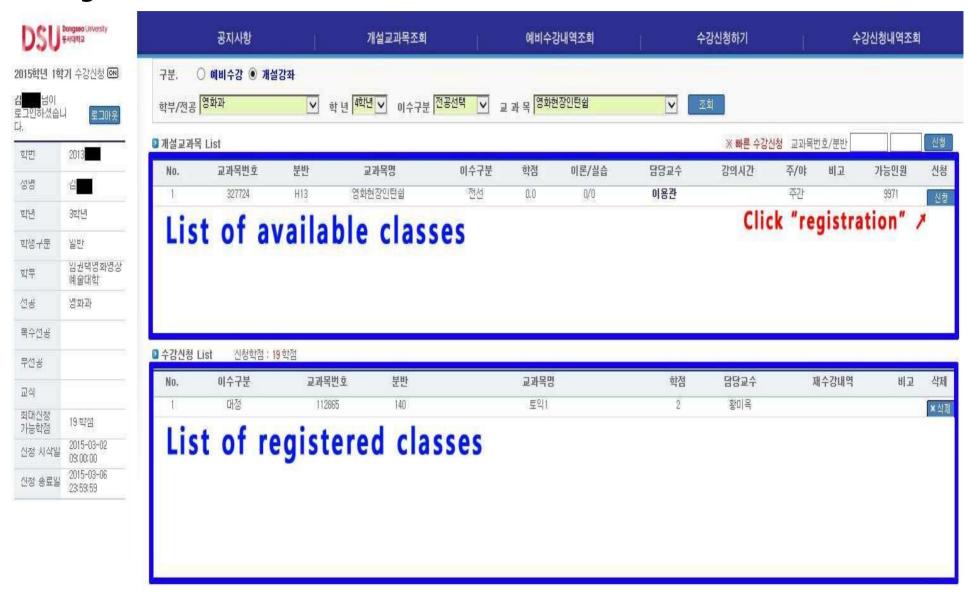
- → Fill your Course No. and Class No.
- → Click "Enrollment"

6. Register for courses: Fast registration



- → You can type in Course code and Class number EX)327724/101
- → Click 신청("Apply") to register.

7. Register for courses



8. Check the registered courses & Timetable (1)



- → Click "Check the registered courses & Timetable" tab.
- → Please ensure that all your courses are registered correctly.

8. Check the registered courses & Timetable (2)



→ Click "Timetable" to see your timetable.