# Welcome, New Comers!

Warm welcome to Dongseo university!

We are very happy to have you here at our campus.

Here, you can have the useful information for your life in Dongseo as well as Busan.

Hope this semester will be a great start for all of you!



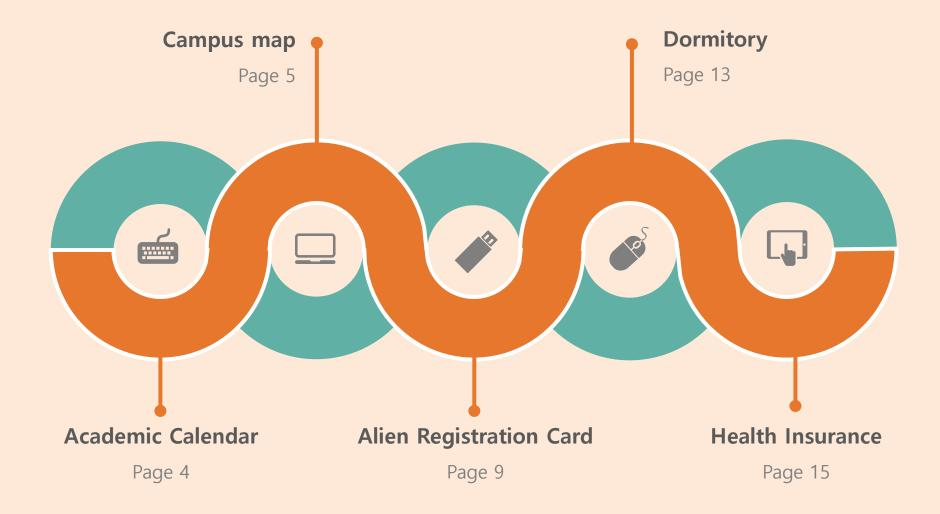
# Guide book for International Students

2022 Fall semester

International Exchange Center Dongseo university



### **Contents**





### Academic Calendar

2022 Fall semester	
Dongseo University 30 <sup>th</sup> Anniversary	September 1 – 7
Course drop & add period	September 1 – 8
First day of 2022 fall semester Class starts	Septmeber 1
Chuseok Celebration Event	September 8
Chuseok Holiday	September 9-12
National Foundation Day	October 3
Hangul Proclamation Day (Substitute Holiday)	October 9 (October 10)
Mid-term exam	October 20-26
Academic Expo	November 16
Make-up class period	December 8-13
Final exam	Deceber 14-20
End of the semester	December 20
Grade entering period	December 14-21
Grade correction period	December 22-23

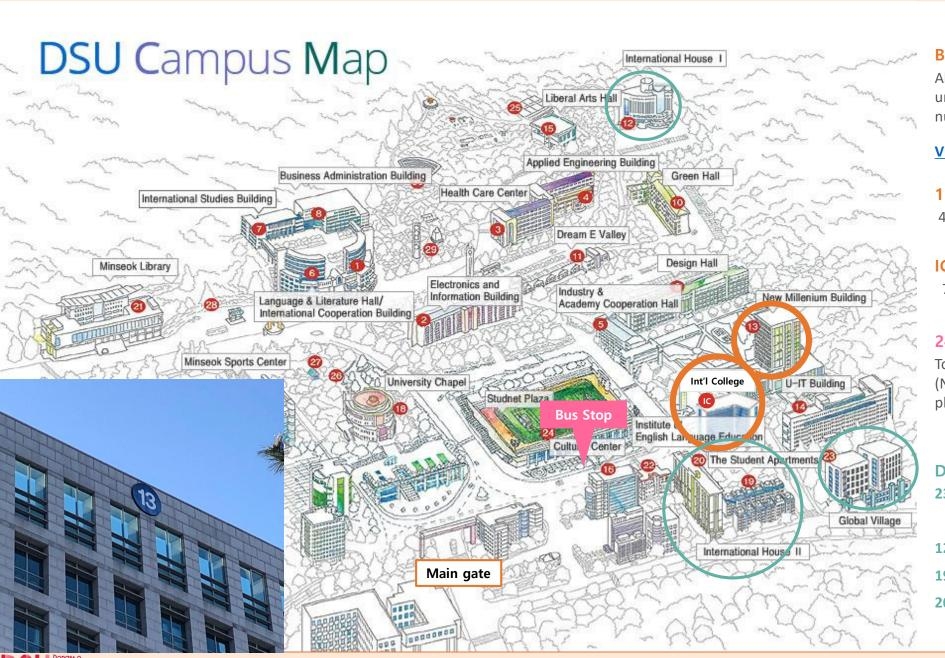
#### **Delivery of classes**

- Each class will notify guidelines to join online class and test the accessibility before the start of the online classes. If you have question regarding this, please contact your department office.
- If students miss the online classes, their attendance will be marked absent.

Any changes will be re-notified through the website notice board and facebook page. Please stay tuned.

- Facebook: <a href="https://www.facebook.com/intldsu">https://www.facebook.com/intldsu</a>
- Website: https://uni.dongseo.ac.kr/iec/?pCode=MN5000027





#### **Building number(#)**

All the buildings at Dongseo university have their own building number on top of the building.

#### Virtual Tour link(Click here)

#### 13 New Millennium Building

4F International exchange center

#### **IC International College**

7F Int'l College Office

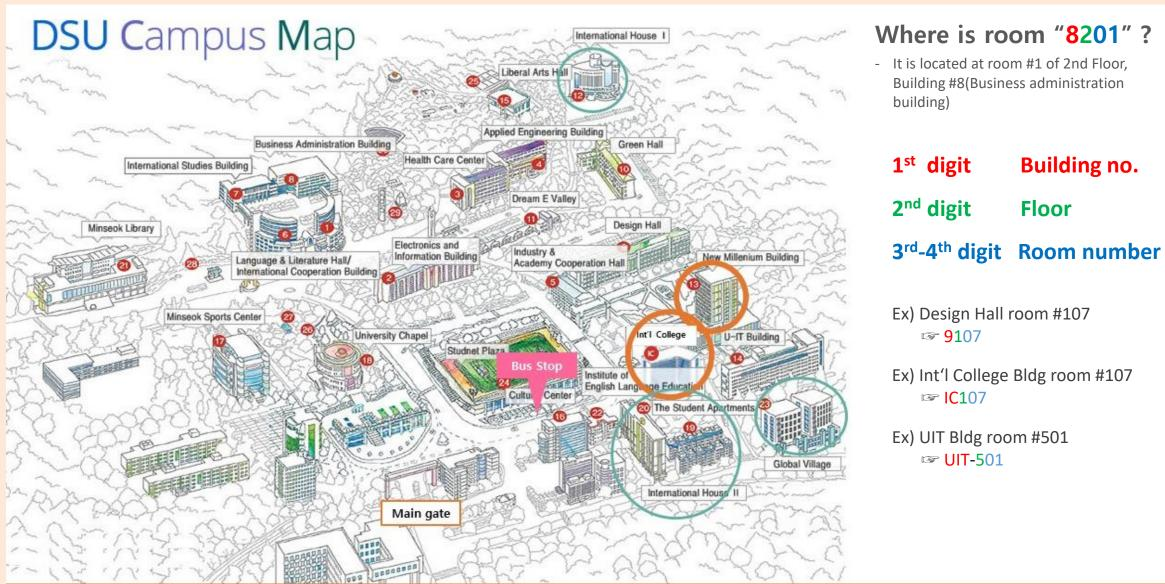
#### 24 Student plaza Bus stop

To transfer to the subway (Naengjung subway station), please take a green bus at bus stop.

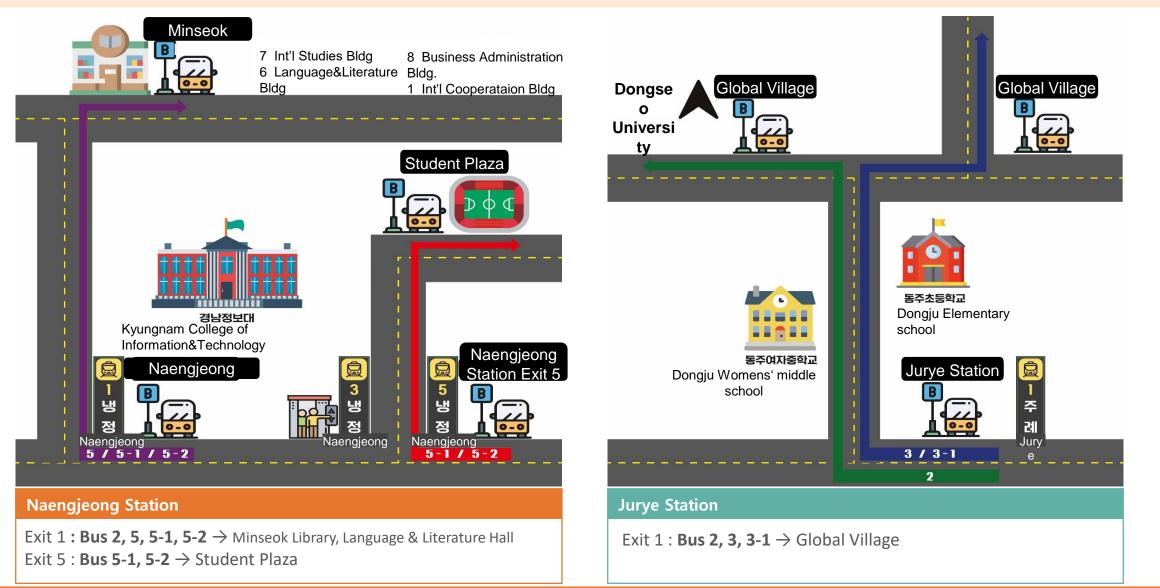
#### **Dormitory Building**

- 23 Global Village (East wing)
  - 7F Dormitory office
- 12 International House 1
- 19 International House 2
- **20** Student Apartments

### How to call a lecture room

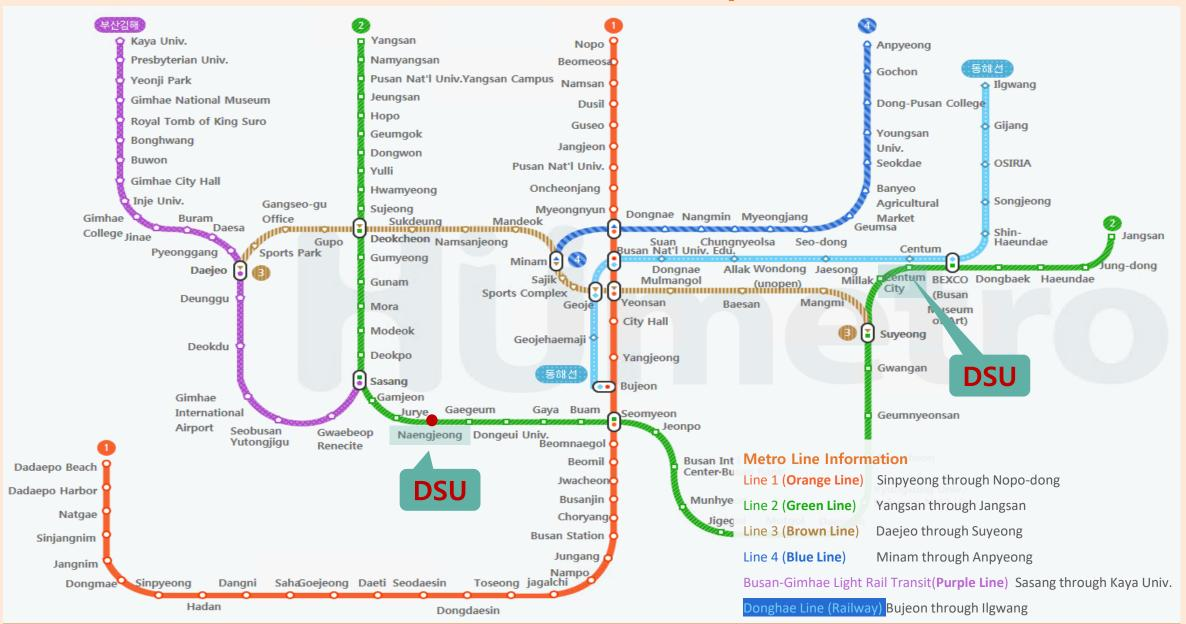


# How to get to campus from Metro station





### Busan Metro Map



### Alien Registration Card (ARC)

Alien Registration Card (ARC) is an identification card for international students studying in Korea. It is illegal to stay in Korea for more than 90 days without ARC regardless of the valid period of student visa (D-2). The students should apply for ARC as soon as arriving in Korea with student visa (D-2).

#### **Document Submission Deadline: August 30 / September 7 / September 13**

Please submit all documents to International Exchange Center according to the deadlines

#### **Required Documents**

- 1 Application form (get the form at International Exchange Center)
- 2 1 Color Photo (3.5x4.5cm) with white background
- 3 Passport
- 4 Proof of Residency
  - Living on-campus: 'Certificate of Residence/Accommodation' from Dormitory office (7F East wing of Global Village) after full payment of dorm fee
  - Living off-campus: Submit the copy of rental contract
    - If the contract is not under the applicant's name, it is required to submit the copy of accommodation provider's ID card & "Certificate of Residence/Accommodation'
- 5 Application fee 30,000 KRW (in cash)





# 외국인등록용 사진규격 안내

Information on photo size for foreigner registration



#### 표준사진 Standard photo

사진크기: 가로 3.5cm × 세로 4.5cm

Photo size: 3.5cm × 4.5cm

6개월 이내에 촬영한 흰색 바탕에 천연색 정면 얼굴 사진 Color photograph of face, front view, on white background, taken within the past six months 4.5cm





등 등수의 Crown of head 일곱 많이가 2.5cm = 3.5cm(808) 합니다. Langth of face should be 2.5cm = 3.5cm.

RMM Chin line

배경 Background



**E** 





사진 품질 Photo quality







> 사진 보점프로그램 모모샵으로 이미지를 변함하였거나 사진의 일부가 회손된 것은 안됩니다.

> Photographs should not be modified using Photoshop or similar software; photos with damaged parts are not acceptable.



> White background and frameless.

> 환색비탕, 무배경으로 태두리가 없어야 합니다.

비율 Face proportion









방향 direction



> The face should be oriented forward and should not be inclined to one side.





- > 얼굴질이(여러 정수리부터 탁까지): 2.5cm ~ 3.5cm(서로)
- > Length of face (from crown of head to chin): 2.5cm 3.5cm

조명 Illumination











Face



> 얼굴은 정면을 응시하여야 하여 기울이 저서는 안됩니다.





- 초점이 명확하여야 하여 얼굴에 그림자가 없어야 합니다.
- > The focus should be clear, and there should be no shadow on the face.

안경 **Glasses** 









눈동자 ㅇ Pupil





> The mouth should be closed, and the expression should be natural.





- 색안경을 착용하여서는 안되며 안경 테투리가 눈동자를 가려서는 안됩니다.
- > No sunglasses should be worn; if wearing glasses, the pupils should not be obscured by the glasses frames.

사리 Accessory















colored lenses if the subject is wearing glasses.





- > 양쪽 귀가 노출되어야 하여 모자. 목도리 등을 착용하여서는 안됩니다.
- Both ears should be visible, and hats or mufflers must not be worn.

- > 상반신은 어제까지만 나와야 하고 이제 위치가 동일하여야 합니다.
- > The upper part of the body should be shown down to the shoulders, and the positions of the shoulders should be the same.

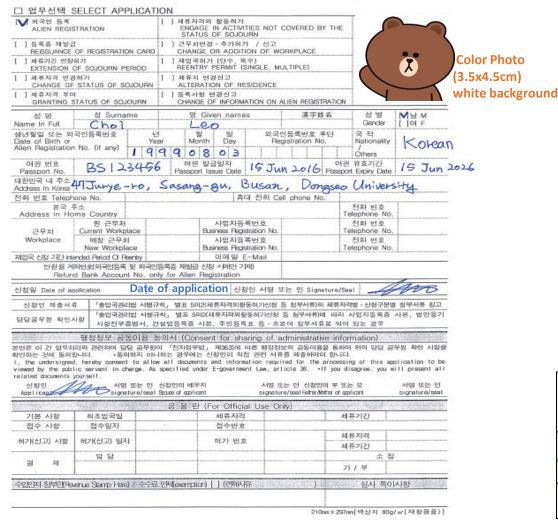
> 눈동자는 정면을 용시하여야 하고 적목한상이 나타나거나 컬러런즈를 착용하여서는 안됩니다. > Eyes should be focused straight ahead, and there should be no red eye effect and no

### Alien Registration Card (ARC)

### **Application Form (example)**

출입국관리법 시행규칙 [열지 제34호서식]

#### 통합신청서 (신고서) APPLICATION FORM (REPORT FORM)



#### Need a standard sized (3.5x4.5cm) photo?

- New International Students must have standard size photos (3.5cm×4.5cm/white background) for their alien card.
- You can go to the photo studio by yourself!!
- X Take a photo of this notice paper and show it to the person at the photo Studio!!
- Price and photo package
  - around 15,000 won
  - 6 pcs  $(3.5 \text{cm} \times 4.5 \text{cm}) + 9 \text{ pcs} (3 \text{cm} \times 4 \text{cm})$



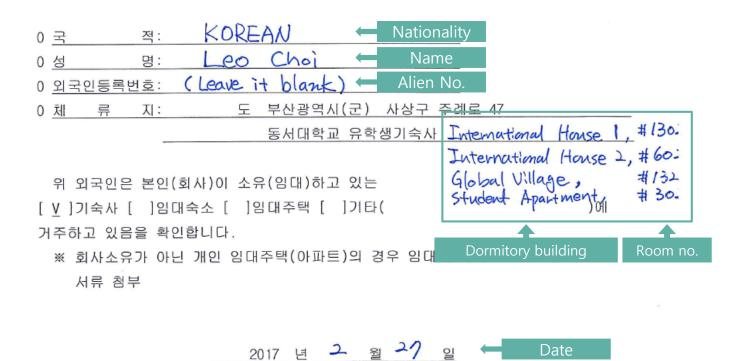




### Alien Registration Card (ARC)

#### **Certificate of Residence/Accommodation (example)**

Available at Dormitory office (7F East wing of Global Village) after full payment of dorm fee





## Important notice of Alien Registration

Visa expired alert: if you do not enter into Korea for more than a year during your permitted period of stay,

#### the visa will be expired regardless of the validity

- March, 2021 : Alien registration (Validity: 2 years / March 20, 2021 - March 31, 2023)

- July, 2021 : Return to home country (for vacation or other reasons)

- July, 2021 – June, 2022: Student couldn't (doesn't) come back to Korea for a certain reason (COVID-19, illness, and etc.)

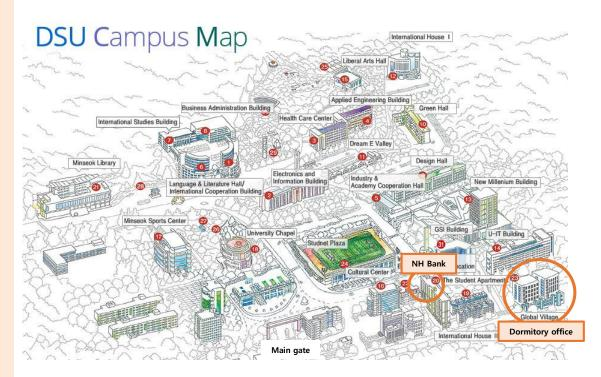
- July, 2022 : Visa expired (regardless of the validity of the visa)

Reporting Changes of details of an alien registration card
 Foreigners are required to report changes to any details (including change of address) on their ARC within 14 days of the change (penalty will be if reported after 14 days) If any of the following changes happen, they must be reported to the local Immigration Office or online at hikorea.go.kr. Call 1345 in advance to check which office is appropriate for you.

- Name, gender, date of birth, or nationality
- Passport details: number, date of issuance, or expiration date
- Hosting employer/institution (including change of business name) for D-2 and D-4 status holders
- Residence address



# **Dormitory**



#### **Dormitory Office**

Dormitory office (7F, East wing of Global Village)

#### How to pay the dormitory fee

- (Freshmen) Ask dormitory fee invoice to dormitory office
   (From Second semester) Print via website of the dormitory application Pay dormitory fee
- 2. Pay dormitory fee at on-campus NH Bank

Dormitory fee/semester (vacation fee is not included)

International House 1&2	530,000KRW
Global Village	650,000KRW

3. Dormitory fee payment deadline will be announced by dormitory office soon.

#### **Bedding preparation**

Bedding should be prepared by students themselves, if you didn't not apply before hand.

#### **Dormitory application for vacation and next semester**

Please apply online after keep checking dormitory bulletin board. Those students who don't apply in time should move out the dorm at the end of the semester.





2021 spring semester

### **Dormitory regulation**

- Don't change the assigned rooms with another student without authorization
- Don't visit rooms of the opposite gender
- Due to the risk of fire, any use of electric heating appliance and cooking in the room is absolutely prohibited. Please use kitchen.
- Remove your shoes before entering the room.
- Save energy! Keep any electric appliances and heating system off, when leaving your room.
- Separate garbage and discard trash in the appointed place.
- Any behavior that can bother other people is restricted (smoking, drinking, loud noises and singing, and etc.)
- Use your own IP address for Internet access



### Health Insurance

Deadline: Along with quarantine fee payment

#### **National Health Insurance (Mandatory for every international students)**

By the new Korean government policy, all the foreign students will be mandatorily subscribed to Korean National Health Insurance as soon as your Foreign Registration Number issued. (Around October)

\* if you already have Foreign Registration Number, you have to carry National Health Insurance from March, 2021

By the time you get the Foreign Registration Number, you <u>have to</u> carry ① an insurance from your home country that covers in Korea or ② a private insurance

#### Insurance fee

#### (National Health Insurance)

- Around 50,000 - 60,000KRW /month - Mandatory (upon your alien registration)

#### (Private)

- Around 65,000KRW/6 month (August February) Mandatory for newcomers
- If a student has NHIS (National Health Insurance Service, Korea) or an insurance that
   guarantees medical benefits in case of illness or injury in Korea, please submit the copy
   of insurance certificate to International Exchange Center not to pay the insurance fee.
- X Insurance fee can be changeable by Korean government's policy.

#### How to apply and pay the Insurance fee

(National Health Insurance)

Government will send the bill to each students

#### (Private Insurance)

Pay insurance fee to international exchange center



# Health Insurance (Plans for Newcomers)

Newcomers has to choose either one options out of the plans below Alien **Arrival** Registration Aug./Sep. Oct Mandatory Mandatory **Insurance** Plan 1 **National Health Insurance** from your home country Approx.50K-60KKRW / Month Mandatory **National Health Insurance** Mandatory Approx.50K-60K-KRW / Month **Private Insurance** Plan 2 **65,000**kRW / by Feb.2023



### Mobile Student ID Card

DSU doesn't offer plastic student ID card.

When you would like to enter into Library, you need to have Mobile Student ID card.

#### How to make a Mobile Student ID Card

- 1. Access goolge play store or app store,
- 2. search

'Dongseo University' or '동서대학교 스마트캠퍼스'

3. download.









## Important notice for Academic Affairs

- Please ask the issues <u>regarding academic affairs</u>
   to the <u>department office of your major (or office of graduation school or International College)</u>
- You will lose your **scholarship** opportunity **in the next semester** if you have your G.P.A lower than **2.5**
- You will lose your **studentship** if you have your G.P.A lower than **1.5** for three semesters consecutively
- You will lose your studentship if you have your G.P.A lower than 1.5 for four times during your study period
- In order to graduate, you have to get **TOPIK level 4 or above** during your study period (**only for Korean tracks / Undergrads**)



### Other information

#### **Free Printers on Campus**

There are printers which you can use free of charge.

#### Where can I find free printers?

- 1. 1st Floor of Minseok Library: 6 printers (2 Laser printers, 4 Color printers)
- 2. Book store in Student Plaza : 2 printers (1 Laser printer, 1 Color printer)



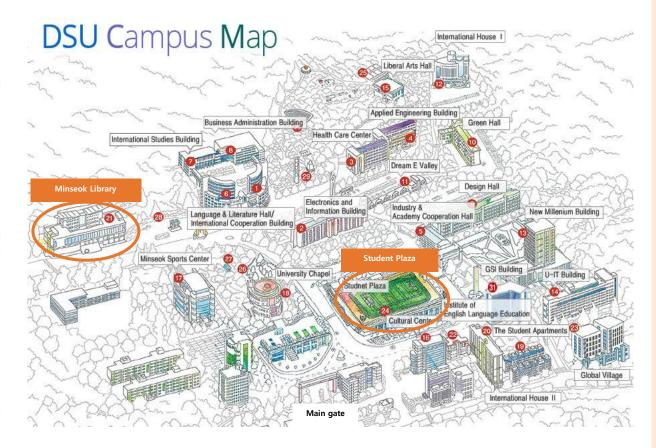


1st floor of the Minseok Library





Book store in Student plaza





### Other information

#### Stay tuned and Get updated yourself!

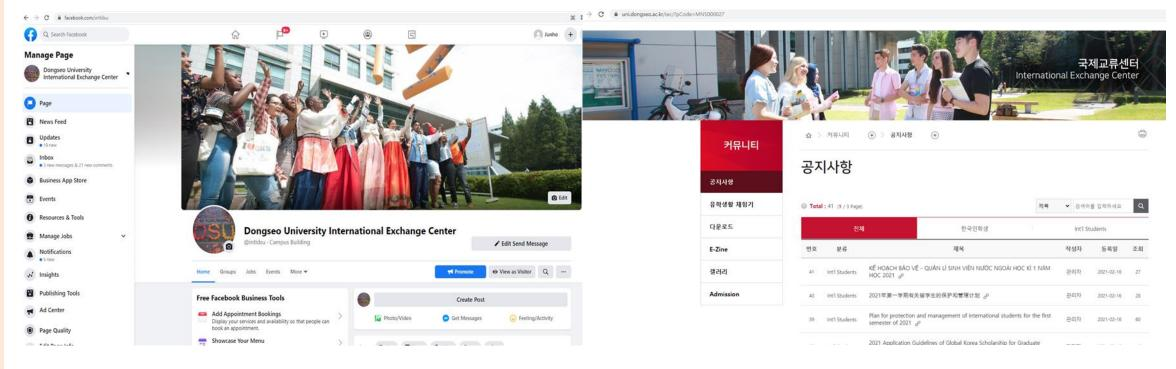
There are bunch of information during your stay here in Dongseo. It includes emergency notification such as well as casual information.

There will be two major channels for the international students in DSU as below

- Facebook Page: <a href="https://www.facebook.com/intldsu">https://www.facebook.com/intldsu</a>
- International Exchange Center Website (Notice Board): https://uni.dongseo.ac.kr/iec/?pCode=MN5000027

#### Facebook page

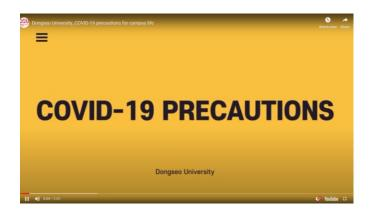
#### Website (Notice Board)





# Precautions for the Campus Life

(COVID-19 / Crime Prevention )



#### This is COVID-19 Precaution for Campus Life.

Please follow the school instructions on campus during your study.

English: <a href="https://www.youtube.com/watch?v=o3c6YEgHkk0">https://www.youtube.com/watch?v=o3c6YEgHkk0</a>

Chinese: <a href="https://www.youtube.com/watch?v=zebmz10a60s">https://www.youtube.com/watch?v=zebmz10a60s</a>

Korean: <a href="https://www.youtube.com/watch?v=Ob-\_wZSZcp4">https://www.youtube.com/watch?v=Ob-\_wZSZcp4</a>



#### This is Crime Prevention for non-Koreans.

Please follow the instruction and understand better about the crime and laws

English: https://youtu.be/dnOtqAzcLa8

Chinese: https://youtu.be/EK57 kx3f7A



## Precautions for the Campus Life

(COVID-19 / Crime Prevention )







#### **Crime in General**

English: <a href="https://www.youtube.com/watch?v=23n30SVo0Co">https://www.youtube.com/watch?v=23n30SVo0Co</a>
Chinese: <a href="https://www.youtube.com/watch?v=jICbyEQzBmE">https://www.youtube.com/watch?v=jICbyEQzBmE</a>

#### **Sexual Crime**

English: <a href="https://www.youtube.com/watch?v=GfxmjyOllfo">https://www.youtube.com/watch?v=GfxmjyOllfo</a>
Chinese: <a href="https://www.youtube.com/watch?v=cL2hubqFVf4">https://www.youtube.com/watch?v=cL2hubqFVf4</a>

#### **Intellectual Crime**

English: <a href="https://www.youtube.com/watch?v=dqmWpqYP98E">https://www.youtube.com/watch?v=dqmWpqYP98E</a>
Chinese: <a href="https://www.youtube.com/watch?v=DBT147A1ifQ">https://www.youtube.com/watch?v=DBT147A1ifQ</a>



### Important notice about COVID-19

(as of August 25th, 2021)

### Mandatory Mask-Wearing in Busan

(Effective as of 12AM, August 22, 2020)

The City of Busan has issued an administrative order making it mandatory for residents and visitors in Busan to wear face masks indoors and outdoors to prevent the spread of COVID-19 as coronavirus cases surge in the Busan area. The administrative order is effective as of 12AM, August 22, 2020 until further notice.

Apart from everyday private life and eating, among other activities, masks must be worn in indoor spaces, including indoor facilities with a high risk of coming into contact with others, such as rallies and concerts.

After the new regulation passes through a grace period, those not wearing a mask will receive a fine of up to 100 thousand won starting from October 13th.

The administrative order is based on Article 49 of the Infectious Disease Control and Prevention Act.

# Guide to Cooperation in Observing Living Rules following Strengthening Quarantine Rules (implemented in August 17, 2020)

If a person who violates isolation measures is confirmed to be COVID-19, he/she shall pay the full amount of the isolation hospital treatment expenses


Also subject to the penalty of less than 10,000,000 won or sentenced imprisonment 1 year or less. You may also be forced expulsion from Korea and your re-entry may be limited



### More Useful information regarding COVID-19

### Current updates

https://english.busan.go.kr/covid-19





#### **GET US NOTICED!!**

If you feel sick or have symptoms of COVID-19,

Please stay in your room and do not come to the class

Then, contact to the

**International Exchange Center** 

Current Distancing Rules and regulations: Level 4
(X Effective Saturday, February 19 until Sunday, March 13, 2022)
https://www.busan.go.kr/eng/bsnews01/1501458

